

SEMITRANS[®] 3

Ultra Fast IGBT Modules

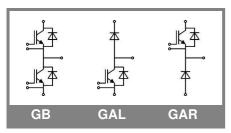
SKM 400GB125D **SKM 400GAL125D SKM 400GAR125D**

Features

- Low inductance case
- Short tail current with low temperature dependence
- · High short circuit capability, self limiting to 6 x I_{cnom} • Fast & soft inverse CAL diodes
- Isolated copper baseplate using • **DBC Direct Copper Bonding** Technology
- · Large clearance (13 mm) and creepage distances (20 mm)

Typical Applications*

- Switched mode power supplies at . f_{sw} >20kHz
- Resonant inverters up to 100 kHz
- Inductive heating
- Electronic welders at f_{sw} > 20 kHz



Absolute Maximum Ratings T _c = 25 °C, unless otherwise specified				
Symbol	Conditions		Values	Units
IGBT				
V _{CES}	T _j = 25 °C T _j = 150 °C		1200	V
I _C	T _j = 150 °C	T _{case} = 25 °C	400	А
		T _{case} = 80 °C	300	Α
I _{CRM}	I _{CRM} =2xI _{Cnom}		600	А
V _{GES}			± 20	V
t _{psc}	V_{CC} = 600 V; $V_{GE} \le 20$ V; VCES < 1200 V	T _j = 125 °C	10	μs
Inverse [Diode			
I _F	T _i = 150 °C	T _{case} = 25 °C	390	А
		T _{case} = 80 °C	260	А
I _{FRM}	I _{FRM} =2xI _{Fnom}		600	А
I _{FSM}	t _p = 10 ms; sin.	T _j = 150 °C	2880	А
Freewhe	eling Diode			
۱ _F	T _j = 150 °C	T _{case} = 25 °C	390	А
		T _{case} = 80 °C	260	А
I _{FRM}	I _{FRM} =2xI _{Fnom}		600	А
I _{FSM}	t _p = 10 ms; sin.	T _j = 150 °C	2880	А
Module				
I _{t(RMS)}			500	А
T _{vj}			- 40+ 150	°C
T _{stg}			- 40+ 125	°C
V _{isol}	AC, 1 min.		4000	V

Characteristics T _c =			25 °C, unless otherwise specified			
Symbol	Conditions		min.	typ.	max.	Units
IGBT						•
V _{GE(th)}	$V_{GE} = V_{CE}$, $I_C = 12 \text{ mA}$		4,5	5,5	6,5	V
I _{CES}	V_{GE} = 0 V, V_{CE} = V_{CES}	T _j = 25 °C		0,15	0,45	mA
V _{CE0}		T _i = 25 °C		1,4		V
		T _j = 125 °C		1,7		V
r _{CE}	V _{GE} = 15 V	T _j = 25°C		6,3		mΩ
		T _j = 125°C		7,6		mΩ
V _{CE(sat)}	I _{Cnom} = 300 A, V _{GE} = 15 V	T _j = 25°C _{chiplev.}		3,3	3,85	V
		$T_j = 125^{\circ}C_{chiplev}$		4	4,55	V
C _{ies}				22	30	nF
C _{oes}	V_{CE} = 25, V_{GE} = 0 V	f = 1 MHz		3,3	4	nF
C _{res}				1,2	1,6	nF
Q _G	V _{GE} = 0V - +20V			2650		nC
R _{Gint}	T _j = °C			1,25		Ω
t _{d(on)}				70		ns
t _r	$R_{Gon} = 2 \Omega$	V _{CC} = 600V		50		ns
É _{on}		I _C = 300A		17		mJ
ld(off)	$R_{Goff} = 2 \Omega$	T _j = 125 °C		500		ns
t _f		$V_{GE} = \pm 15V$		32		ns
E _{off}				18		mJ
R _{th(j-c)}	per IGBT				0,05	K/W



SEMITRANS[®] 3

Ultra Fast IGBT Modules

SKM 400GB125D SKM 400GAL125D SKM 400GAR125D

Features

- Low inductance case
- Short tail current with low temperature dependence
- High short circuit capability, self
- limiting to 6 x I_{cnom} Fast & soft inverse CAL diodes
- Isolated copper baseplate using **DBC Direct Copper Bonding** Technology
- Large clearance (13 mm) and creepage distances (20 mm)

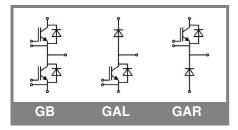
Typical Applications*

- Switched mode power supplies at f_{sw} >20kHz
- Resonant inverters up to 100 kHz
- Inductive heating
- Electronic welders at f_{sw} > 20 kHz

Characte	ristics					
Symbol	Conditions		min.	typ.	max.	Units
Inverse D						
$V_F = V_{EC}$	I_{Fnom} = 300 A; V_{GE} = 0 V	T _j = 25 °C _{chiplev.}		2	2,5	V
		T _j = 125 °C _{chiplev.}		1,8		V
V _{F0}		T _j = 25 °C		1,1	1,2	V
		T _j = 125 °C				V
r _F		T _j = 25 °C		3	4,3	mΩ
		T _j = 125 °C				mΩ
I _{RRM}	I _F = 300 A	T _j = 125 °C		350		Α
Q _{rr}	di/dt = 8300 A/µs			45		μC
E _{rr}	V_{GE} = 0 V; V_{CC} = 600 V			16		mJ
R _{th(j-c)D}	per diode				0,125	K/W
	ling Diode					
$V_F = V_{EC}$	I _{Fnom} = 300 A; V _{GE} = 0 V			2	2,5	V
		$T_j = 125 \ ^{\circ}C_{chiplev.}$		1,8		V
V _{F0}		T _j = 25 °C		1,1	1,2	V
		T _j = 125 °C				V
r _F		T _j = 25 °C		3	4,3	V
		T _j = 125 °C				V
I _{RRM}	I _F = 300 A	T _j = 125 °C		350		Α
Q _{rr}	di/dt = 8300 A/µs			45		μC
E _{rr}	V _{GE} = 0 V; V _{CC} = 600 V			16		mJ
R _{th(j-c)FD}	per diode				0,125	K/W
Module						
L _{CE}				15	20	nH
R _{CC'+EE'}	res., terminal-chip	T _{case} = 25 °C		0,35		mΩ
		T _{case} = 125 °C		0,5		mΩ
R _{th(c-s)}	per module				0,038	K/W
M _s	to heat sink M6		3		5	Nm
M _t	to terminals M6		2,5		5	Nm
w					325	g

This is an electrostatic discharge sensitive device (ESDS), international standard IEC 60747-1, Chapter IX.

* The specifications of our components may not be considered as an assurance of component characteristics. Components have to be tested for the respective application. Adjustments may be necessary. The use of SEMIKRON products in life support appliances and systems is subject to prior specification and written approval by SEMIKRON. We therefore strongly recommend prior consultation of our personal.





Ultra Fast IGBT Modules

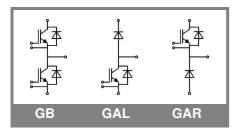
SKM 400GB125D **SKM 400GAL125D SKM 400GAR125D**

Features

- Low inductance case
- Short tail current with low temperature dependence
- High short circuit capability, self limiting to 6 x I_{cnom} • Fast & soft inverse CAL diodes
- Isolated copper baseplate using • **DBC Direct Copper Bonding** Technology
- · Large clearance (13 mm) and creepage distances (20 mm)

Typical Applications*

- Switched mode power supplies at . f_{sw} >20kHz
- Resonant inverters up to 100 kHz
- Inductive heating
- Electronic welders at f_{sw} > 20 kHz



Z _{th} Symbol	Conditions	Values	Units
-			
Z _{Ri}	i = 1	36	mk/W
R _i	i = 2	10,5	mk/W
R _i	i = 3	3	mk/W
R _i	i = 4	0,5	mk/W
'tau _i	i = 1	0,0744	s
tau	i = 2	0,0078	s
tau	i = 3	0,0016	s
tau _i	i = 4	0,0002	s
Ζ			I
Z _{Ri} th(j-c)D	i = 1	75	mk/W
R _i	i = 2	38	mk/W
R _i	i = 3	10,6	mk/W
R _i	i = 4	1,4	mk/W
tau _i	i = 1	0,0386	s
tau _i	i = 2	0,0201	s
tau _i	i = 3	0,001	S
tau _i	i = 4	0,003	s

